





The swinging waist-high turnstile Electro Sweeper combines 3 important features:

- High safety;
- High traffic flow capacity 30 pers./min.;
- Stylish modern appearance: glass blades and side panels produce the impression of transparency effect.

The turnstile is controlled in manual or automatic mode. In the first case blades are opened/closed according to command from wire remote control panel and in the second one - from access control system.

The swinging waist-high turnstile Electro Sweeper can operate in two modes: normally closed and normally open. Both access directions are free when the turnstile is de-energised.

The turnstile is suitable for the most sites, where access control and restriction is required due to functionality, ease of use and stylish appearance. The primary purpose of the Electro Sweeper turnstile is the arrangement of access in one or two directions.

The versatile Electro Sweeper turnstile is suitable for many different installations including reception areas in offices, banks, sports facilities, shops, or anywhere that has a need for access control at the point of egress

Controlled by

- Access control system
- Manual control

When power goes OFF both directions are free.

Electrical Specifications

- Voltage:
 - from the AC (100–240) V, 50/60 Hz - from a DC source 12 V
- Maximum power consumption: 155 W per pass;

Electro Automation (NI) Ltd

Unit 21 Crescent Business Park, Enterprise Crescent, Lisburn, BT28 2GN T: 028 9266 4583 F: 028 9266 3700 E: info@electroautomation.co.uk www.electroautomation.co.uk

Branches at Lisburn, Dublin, Surrey and Germany

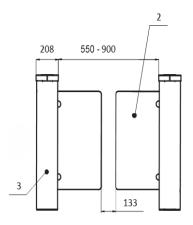


Technical Specifications

30 CROSSING CAPACITY

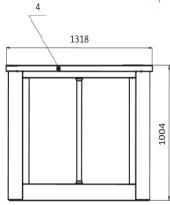


550-900 PASSAGE WIDTH



Length Height Weight (no more than)

Width

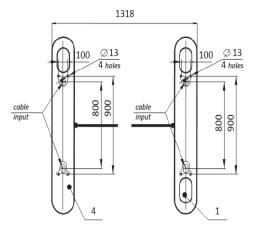


Single pass - 966 mm Two-pass - 1724 mm 1318 mm

1004 mm


Single pass - 450 kg Two-pass - 700 kg

- Card Reader and LED Display Glass Leaf 1/
- 2/
- 3/ **Turnstile Housing**
- 4/ Cover



A version with a 550 mm passage width is also available







Electro Automation (NI) Ltd Unit 21 Crescent Business Park, Enterprise Crescent, Lisburn, BT28 2GN T: 028 9266 4583 F: 028 9266 3700 E: info@electroautomation.co.uk www.electroautomation.co.uk

Branches at Lisburn, Dublin, Surrey and Germany